

# 2022 Annual District Report Summary





## **Non-Subscription Curbside Recycling**

- 20 communities continue to be implemented
- 6,107 tons

## **Subscription Curbside Recycling**

- Choctaw Lake continued their subscription curbside recycling service
- **147** tons







# **Curbside Collection Improvements/Changes/Tracking**

- No changes to core programs
- District tracks all curbside contracts
- Assisted City of Sidney with implementation of grant for tagging project and grant close out
- Shelby County Villages Curbside Contract Management
- Shelby County Villages Recycle Magnets
- No other initiatives conducted



#### **Full-Time Drop-Off**

- 17 planned sites continued to operate in 2022
- 2,991 tons (up from 2,874 in 2021)

#### **Part-Time Drop-Off**

- 38 planned sites continued to operate in 2022
- 288 tons (down from 330 in 2021)
- Paris Twp Closed (Union County)
- North Lewisburg requested upgrading to FT but was not able to because of labor and cost issues





# Commercial, Institutional, Industrial Assistance

Phone calls from businesses and residents were answered

#### **Difficult-to-Manage Waste Collection**

- 3 permanent HHW facilities in Allen, Shelby, and Union Counties during the months of April-October. A total of 18,535 pounds of HHW materials were collected in 2022. The total revenue of the program was \$19,586.
- 3 Mobile HHW facilities in 2022 in Hardin, Madison and Champaign Counties during the months of April -October. A total of 3,459 pounds of HHW materials were collected in 2022. Total revenue from user fees was \$3,592.
- All other battery, used oil, tire, & e-waste programs continued as planned
- Over 31,000 tons of yard waste was recycled in 2022.
- District assisted Madison County with an E-Waste collection in 2022.



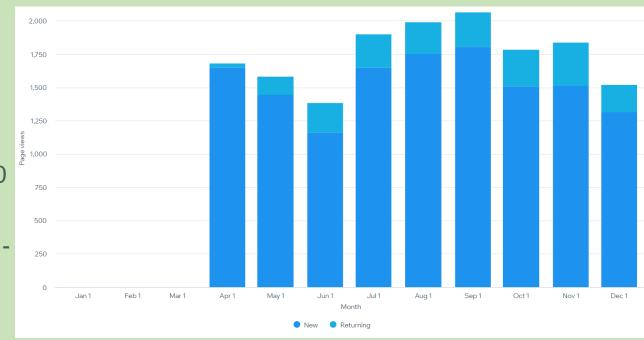


#### **Education & Outreach**

The District conducted targeted education and outreach activities in 2022 including web site enhancement, social media posts and advertisements for programs.

#### Website

- New Web Site Added April 2022, Mobile Friendly
- Old Web Site = 3-4,000
  Visitors Per Quarter
- New Web Site 4,000 5,500 + Visitors Per Quarter





#### **Education & Outreach**

Sample of Facebook activity in 2022:





Recycle Righ

"Recycle Right" means only recycling materials that are accepted in the pr participating in such as a curbside or drop-off recycling program. Please c community or the NCO Solid Waste District, either via the web site or by c

r non-recyclable materials. Contaminants are defined as any material tha

North Central Ohio Solid Waste District

plastic is not acceptable in the program:

Published by Jim Skora ② · July 6, 2022 · ❸







carts. The following postcard is being sent to every resident in the City to remind them of what NO #3 - #7 PLASTIC IN THE RECYCLING CART

The City of Sidney is conducting a direct engagement education campaign, with the help from a

grant from Ohio EPA, with their residents regarding its curbside recycling program. The largest

contaminant in the recycle stream, by volume, is the wrong plastics being placed into the recycle



900

#### **NO PLASTIC:**

Only Recycle #1 and #2 Plastic Food and Beverage Bottles and Jugs.

North Central Ohio Solid Waste District Published by Jim Skora @ - July 12, 2022 - 3

The NCO Solid Waste District Household Hazardous Waste (HHW) Program Schedule for 2022 is almost half over. Appointments for all permanent and mobile HHW sites can be made by following the procedures for each county located in the web site link below:

ww.ncowaste.org/household-hazardous-waste-sites



Published by Jim Skora @ - October 12, 2022 - @ The NCO Solid Waste District will be presenting to the Northwest Ohio Environmental Health Association's Fall Conference on October 14, 2022. This year's conference is being held at the Kalahari Resort and Conference Center in Sandusky, Ohio. The presentation will focus on HB 592 (solid waste law for Ohio) and the NCO Solid Waste District's programs and initiatives, Information about this conference can be found at the following web site:

2022 FALL EDUCATIONAL

North Central Ohio

2022 NW Conference Information!

Fellow Environmental Health Professionals: On behalf of the Northwest OEHA Planning Committee, I cordially invite you ...





#### **Education & Outreach**

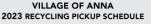
Special Presentations and Promotions:







# 2022 NWOEHA Fall Conference OFFICE STATES OF THE STATES O



Your collection days are HIGHLIGHTED in BLUE. You will notice the dates HIGHLIGHTED in RED which are the HOLIDAYS that may delay your collection one full day. Trash will be collected on the same day as recyclables. Any questions please call 1-800-553-6763.





#### **Education & Outreach**

- Videos Coming in 2023/2024 and beyond:
  - Adult Education:
    - Waste diversion and recycling
    - Waste minimization and reduction
    - Composting and compost facilities
    - HHW minimization
    - District special materials collection participation process
    - District recycling facilities
    - District HHW facilities (fixed and mobile)
    - District recycling drop-off facilities
    - Curbside recycling
    - Contamination
    - Other topics as determined

#### Children Education:

- Recycled content materials
- What happens to recycle materials
- Contamination
- Composting
- Alternatives to HHW
- District recycling facilities
- District HHW facilities (fixed and mobile)
- District recycling drop-off facilities
- Other topics as determined



#### **Grants & Economic Incentives**

- 12 recycling assistance grants (\$28,239) were awarded for one-time expenses
- The District provided \$21,213 for litter clean-ups to 17 communities in the District in 2022.
- The District assisted the City of Sidney with an OEPA grant to conduct a direct education engagement project in 2022.
- The District supported a Scrap Tire Grant for R&R Tire in 2022.
- The District provided funding to the following health departments in 2022: Champaign Co. Health \$3,889, Madison Co. Health \$4,473, Shelby Co. Health \$4,859, and Union Co. Health \$5,899 for a total of \$19,120.

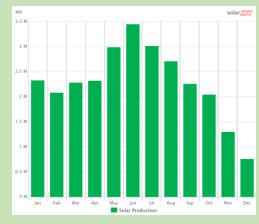


#### **Facilities**

- Center continued to operate in 2022. The solar power system continues to operate. The facility recycled 1,885 tons in 2022.
- Union Recyclers continued to operate and was being expanded in 2022. The expansion project was completed in 2022. The facility recycled 5,208 tons in 2022.
- London Transfer 572 tons
- Hardin Transfer 394 tons









## Other Programs

- The District's MRF Infrastructure program is used to support District public sector MRFs and transfer locations and to retire debt from Union Recyclers expansion (\$161K/year).
- Disaster Debris Management No activity in 2022

#### **Clean-Up Initiatives**

All clean-up initiatives have continued as planned. The District provided \$21,213 for litter clean-ups to 17 communities in the District in 2022.



#### **Data Management**

- Surveys were sent to 22 recycling brokers and facilities in 2023 for 2022 data.
- Leaf data from communities included surveys to 27 communities.
- Recycling data was also collected from Ohio EPA for yard waste, scrap tires, MRFs and big box store data.
- No industrial data was collected per new state plan requirements.





# 2022 ADR

- 2023 ADR (2022 data) submitted on time on June 1, 2023
- 2022 data collected from processor and MRF data only along with Ohio EPA data (MRF, Compost, Tires, Big Box Stores).
- Industrial data was not solicited per the new state plan requirements.
- Res/com data up from 2021 by 0.30%.
- The largest increases were carboard, commingled recyclables, ferrous and non-ferrous metals. The largest decreases were paper, yard waste and glass. Industrial data carried over from 2021 with no change.

Description	Res/Com	Industrial	Totals
Appliances	300.00		300.00
Lead-Acid Batteries	20.00		20.00
Dry Cell Batteries			0.00
Food (Composted)	1,829.82	27.00	1,856.82
Food (Other)		0.00	0.00
Glass	1,221.31	37.76	1,259.07
Household Hazardous Waste <sup>2</sup>	11.30		11.30
Ferrous Metals	1,626.74	122,541.62	124,168.36
Non-Ferrous Metals	1,214.48	11,849.77	13,064.25
Non-Exempt Foundry Sand <sup>3</sup>		5,098.73	5,098.73
Corrugated Cardboard	17,688.73	6,215.42	23,904.14
All other paper	3,139.24	373.42	3,512.67
Plastics	1,204.57	2,973.13	4,177.70
Rubber (not including tires)		0.00	0.00
Passenger Tires	7,164.38		7,164.38
Textiles		0.00	0.00
Used Oil <sup>4</sup>	1.00		1.00
Wood	3,439.61	17,539.38	20,978.99
Yard Waste	31,668.10		31,668.10
Commingled Recyclables <sup>5</sup>	4,139.28	168.85	4,308.13
Electronics (all residential)	3.84		3.84
Christmas Trees			0.00
Misc: Elastomer gel, Powder Coati			0.00
Misc Metal			0.00
Other (OEPA)	875.07		875.07
Recovered Wood Pulp			
Metal Drums			0.00
Lamps, Bulbs, and ballasts			0.00
Ballast			0.00
Styrofoam			0.00
Totals	75,547.47	166,825.07	242,372.55

3,919.42

1.64%

0.00

0.00%

3,919.42

1.64%

Difference from 2021